

Available online at www.sciencedirect.com





Physica A 387 (2008) 1301-1310

www.elsevier.com/locate/physa

# The labour market on the hypercube

Tanya Araújo<sup>a,b</sup>, Gérard Weisbuch<sup>c,\*</sup>

<sup>a</sup> ISEG, Universidade Técnica de Lisboa (TU Lisbon), Portugal <sup>b</sup> Research Unit on Complexity in Economics (UECE), Portugal <sup>c</sup> Laboratoire de Physique Statistique<sup>1</sup> de l'Ecole Normale Supérieure, 24 rue Lhomond, F-75231 Paris Cedex 5, France

> Received 7 June 2007; received in revised form 10 October 2007 Available online 24 October 2007

#### Abstract

Positions offered on a labour market and workers preferences are described here by bit strings representing individual traits. We study the co-evolution of workers and firms preferences modeled by such traits. Individual "size-like" properties are controlled by binary encounters whose outcomes depend upon a recognition process. Depending upon the parameter set-up, mutual selection of workers and positions results in different types of attractors, either an exclusive niches regime or a competition regime. © 2007 Elsevier B.V. All rights reserved.

PACS: 89.65.-s

Keywords: Market bit-string dynamics transition

## 1. Introduction: Hikers of the hypercube

The study of dynamical systems most often concerns systems with few degrees of freedom, or spatial systems. Physicists are less concerned with other high-dimensional systems. But many models in biology and the social sciences are based on bit strings of often large dimensions.

If we take the case of biology and especially genomics, the genome or the succession of monomers in biopolymers, is often represented by a bit string. This is e.g., the case for models of the origin of life [1], immunology [2], and co-evolution [3].

These models are generally based on the following functional scheme:

Genome  $\implies$  recognition  $\implies$  action  $\implies$  results  $\implies$  population change.

The "genome", described by a bit string, undergoes selective encounters with other genomes and some action with more or less successful results influences a "death" and/or "birth" process.

These models also inspired social sciences: Cultural and opinion dynamics have been described by Refs. [4,5]. The minority game [6] applies to finance. Finally the genetic algorithm approach [7] has a wide range of applications ranging from co-evolution to optimisation.

<sup>\*</sup> Corresponding author. Tel.: +33 1 44 32 34 75; fax: +33 1 44 32 34 33.

E-mail addresses: tanya@iseg.utl.pt (T. Araújo), weisbuch@lps.ens.fr (G. Weisbuch).

<sup>&</sup>lt;sup>1</sup> Laboratoire associé au CNRS (UMR 8550), à l'ENS et aux Universités Paris 6 et Paris 7.

<sup>0378-4371/\$ -</sup> see front matter © 2007 Elsevier B.V. All rights reserved. doi:10.1016/j.physa.2007.10.042

All these algorithms have in common the bit-string description and most often a recognition process, but they differ by the consequences of significant encounters, as stressed by the well-known title in psychology: "What do you do after your say Hello?" [8].

The present model is built along the above lines. It straightforwardly applies to a labour market with positions offered by firms and workers looking for positions. The qualifications required by the position and its characteristics can be described in a first approximation by a bit string: the position could, for instance, be described not only by a salary, but also by working conditions, required qualifications, social advantages and so on. On the other hand, each job seeker can also be described by her requirements in terms of salary, working conditions etc. The here proposed bit-string approach differs from more standard models of the job market [9,10], based on the adjustment of salaries and workers requirements; our model might be more appropriate to a labour market for professionals who also care about features other than salary.

Let us consider a set of job seekers looking for positions whose characteristics are described by bit strings. We here simplify by considering binary, independent characteristics.

The preferences of workers *i* depend upon the overlap  $q_{ij}$  of their own ideal string, their requirement string  $S_i$ , with the position set of characteristics  $S_i$ :

$$q_{ij} = \sum_{l=1}^{k} S_i^l . E Q . S_j^l,$$
(1)

where the symbol EQ stands for the logical equivalence relation, which gives 1 if the two bits are equal and 0 otherwise. The recognition condition is that the overlap is larger than a fixed threshold. Encounters, position filling and generated profits (or losses) influence integrated continuous variables which control the persistence of the agents on the labour market. Our model, to be completely defined in the next section, then defines a co-evolution dynamics of workers and positions.

We are interested in the dynamics of population of agents on the string hypercube and in the stable patterns that may arise. We want to know how these patterns depend upon the parameters of the model: what are the different regimes, where are their transitions.

The model is based on a workers/positions co-evolution but it can also be applied to other domains, provided some degree of adjustments. One can think of other markets, such as production/consumption markets (as in Ref. [11]). In political science, one could model the co-evolution of political party platforms and voter choices as described by bit strings; each bit is now the position of the party (or the voter) on some specific issue, Europe, retirement policy, environment etc.

Such applications can be very concrete. A major car constructor can in principle provide a lot of options: their combination would correspond to more than ten thousands different cars. But not all combinations would sell well; furthermore each change in the production chain has a cost. The issue for the producers is which the combination of options should I propose to the public in view of its distribution of preferences. The same issue is faced by the local dealer: which stock of combinations should I keep available to the local public?

# 2. The model

In the model there are  $N_p$  firm agents and  $N_c$  worker agents. Each worker prefers a (possibly unavailable) position whose characteristics are coded by a "requirement" string of k bits. Each firm offers positions whose characteristics are also coded by a string of k bits. The bit string of a worker represents what the worker agent *requests* and the bit string of the firm is a code for the *position* that it proposes.

In addition to the two bit strings that code for requirements and position, the "wealth" of each agent is defined by a scalar variable *S* or *C*, depending upon the agent type (worker or firm, respectively). The variable  $S_i$  represents the degree of satisfaction of the worker *i* and  $C_j$  represents the capital accumulated by firm *j*.

In economics this role is played by money, but in other contexts it could be power or status.

The dynamics of the model is described by:

A recognition and position filling process

At each time step, all workers look for positions closest to their requirements set (the position string with the largest overlap  $q_{ij}$ ; in the case of equality among several positions a random choice is made among them). If the

relative overlap  $\frac{q_{ij}}{k}$  between the position and the worker strings is larger than a threshold  $\theta$ , the position is filled by the worker whose satisfaction is changed according to:

$$S_i(t+1) = S_i(t) - a_c + \frac{q_{ij}}{k}.$$
(2)

Satisfaction is increased according to the relative overlap of the requirement and position strings. It is decreased by  $a_c$  representing a constant individual effort made by the worker. The satisfaction of those workers who do not find acceptable positions are simply decreased by  $a_c$ .

The equivalent updating of the firm capital is:

$$C_j(t+1) = C_j(t) - a_p + \sum_{i(j)} \frac{q_{ij}}{k}.$$
(3)

Capital is increased by the set of filled positions during the time interval, according to the relative overlaps of the requirement and position strings (workers productivity relates to the overlap). Capital is decreased by a constant labour and investment  $\cos a_p$ .

A Persistence and renewal process

There is no upper limit to worker satisfaction or to firm capital. But due to the costs terms,  $a_p$  and  $a_c$ , they may decrease to zero.

A firm whose capital would become negative quits the market and is not renewed.

On the opposite, a worker whose satisfaction would become negative leaves the market and is replaced by a new worker, with a constant initial satisfaction  $S_0$  and a randomly generated requirement string: we suppose that there exist different labour markets, say in different cities. Our model applies to the dynamics of one local market. Any unsatisfied worker moves to another city. The departures from our local market are balanced by influx of workers unsatisfied in other cities which look for new opportunities in the local market.

Both assumptions are simplifications. Firms might want to fill different kinds of positions: we here assume that positions of a single kind are the most crucial for the survival of the firm. Firms might evolve by adaptation or new firms might appear on a given market. Adaptation is discussed in another report [11], but the present simpler model simply supposes that workers turnover and firm selection are faster processes than firm creation and adaptation.

# 3. Checking the parameter space

In principle there are eight independent parameters:

- The string length k and the threshold  $\theta$  for interaction.
- The constants  $a_p$  and  $a_c$ .
- The initial numbers of firms  $(N_p)$  and workers  $(N_c)$ .
- The initial endowments of firms  $(C_p)$  and workers  $(S_c)$ .

In practice, because of the irreversibility of the firms removal process,  $C_p$  and  $N_p$  influence mostly the early stages of the dynamics.

In terms of dynamical regimes and transitions, we might expect that the most important parameters are  $a_c$  and  $\theta$  (since we keep k constant). In Eq. (1), the positive term  $\frac{\theta}{k}$  is between 0 and 1. Then, for large values of  $a_c$ ,  $a_c$  larger than 1, the change in worker satisfaction is negative. Workers dynamics is characterised by a renewal process of workers, with a rate of order  $\frac{S_c}{a_c}$ : workers are created with  $S = S_c$ , and their satisfaction can only linearly decrease to zero when they quit. On average, their satisfaction is  $S = S_c/2$ .  $a_c = 1$  is then the critical value of the satisfaction parameter separating the regime where some workers may increase their satisfaction with time and remain locally employed, from a renewal regime when all workers are condemned to nomadism across different labour markets.

The threshold for interaction  $\theta$  fixes a basin of satisfaction in the neighborhood of the firm, whose size is given by the number of sites  $n_s(\theta)$  which Hamming distance to the offered position string is less or equal to  $k - \theta$ . Any worker whose string is in the basin of satisfaction of a firm may interact and take the position. For k = 10,  $\theta = 1$  gives a neighborhood of size 1, size 11 for  $\theta = 0.9$ , size 56 for  $\theta = 0.8$  etc. Comparing  $n_s(\theta) \times N_p$  to  $2^k = 1024$ , the number of sites on the hypercube, gives an approximation of the condition in threshold separating the competition regime at low  $\theta$  values, from a "niche" regime. In the competition regime, workers may choose between different firms in their neighborhood; firms then compete for workers. In the niche regime, they are so far apart that they do not compete.

In the competition regime, according to  $a_p$  values, we might predict that competition will reduce a too large initial number of firms, until they get closer to the critical number where the niche regime is established. But according to initial conditions, essentially  $C_p$  and  $N_p$ , the selection of surviving firms may end up in a variety of attractors as shown by simulations. Anyway, a maximum number of firms surviving on the local market in the competition regime can be estimated from Eq. (3). At equilibrium:

$$a_{p} = \frac{N_{c}}{N_{p}} \frac{\langle q_{ij} \rangle}{k}$$

$$N_{p} = \frac{N_{c}}{a_{p}} \frac{\langle q_{ij} \rangle}{k}.$$
(4)

These equations are based on an approximation of uniform distribution of position strings on the hypercube. On average, each firm is surrounded by  $\frac{N_c}{N_p}$  workers who contribute to its capital balance. We will further observe that this upper bound is seldom reached.

#### 4. Simulation results

Most simulations were made for a fixed set of parameters: String length k = 10, firms cost constant  $a_p = 4.5$ , number of workers  $N_c = 1000$  and initial endowments of firms  $C_p = 200$  and workers  $S_c = 5$ . Simulation times were usually 2000, but we checked that the stationary regime was reached by increasing simulation times up to 10 000.

We studied the influence of workers effort constant  $a_c$ , threshold  $\theta$  and  $N_p$ , the initial number of firms.

#### 4.1. Time evolution

Let us first monitor the time evolution of firms capital  $C_i$ , of the average worker satisfaction S, of workers renewal rate and of the number of surviving firms. In Fig. 1, where  $N_p$  initial was 30,  $N_c = 1000$ ,  $a_c = 1$ ,  $\theta = 0.9$ , we see on the lower right curve that firms are first selected: there number is decreased from 30 to 11, and then business becomes profitable (C evolution, on the upper left curves). The early firm selection gives figures much lower than the upper bound computed by Eq. (4) (which should be around 200), but surviving firms make profit.

Workers average satisfaction is always lower than 5: since  $a_c = 1$  no worker ever increases satisfaction, but the random generation of arriving workers allow some of them, "the condensed" workers, to reach the cell of one firm where they may survive for ever. Average S reflects the division between a fraction f of condensed workers with S = 5 and of unsatisfied workers with average S = 2.5. f then obeys:

$$f \times 5 + (1 - f) \times 2.5 = \langle S \rangle \tag{5}$$
$$f = \langle S \rangle - 2.5$$

$$f = \frac{1}{2.5}.$$

The increase in  $\langle S \rangle$  towards 5 with time then reflects the increase in the fraction of "condensed" workers towards 1. This effect is confirmed by decrease in the renewal rate on the lower left plot.

With  $a_c = 0.9$ , smaller than one, (Fig. 2) those condensed workers in the neighborhood of the firms can even increase satisfaction during their infinite lifetime as observed on the right upper corner. Because of the lower stress on workers, they early find spots where they are able to survive, and they stabilize in the neighborhood of firms much earlier in time. The diversity of firms is higher: 17 survive.

## 4.2. Attractors

Let us now do a systematic study of the attractors of the dynamics. We checked the asymptotic state of the system through a similar set of variables: firms capital  $C_i$ , average worker satisfaction  $\langle S \rangle$ , number of surviving firms.

We also tried to characterise the degree of order or of diversity of the attractor configuration and used the overlap of workers requirement strings as the order function. This is the same notion as used in spin glass theory. We then

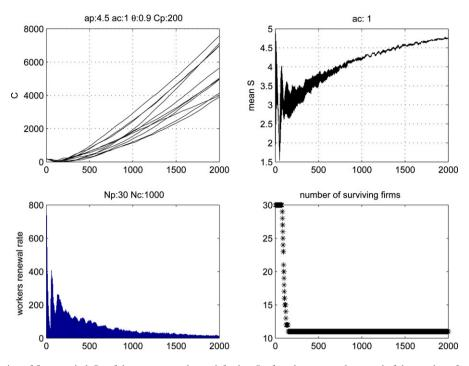


Fig. 1. Time evolution of firms capital  $C_i$ , of the average worker satisfaction S, of workers renewal rate and of the number of surviving firms.  $N_p$  initial was 30,  $N_c = 1000$ ,  $a_c = 1$ ,  $C_p = 200$ ,  $\theta = 0.9$ .

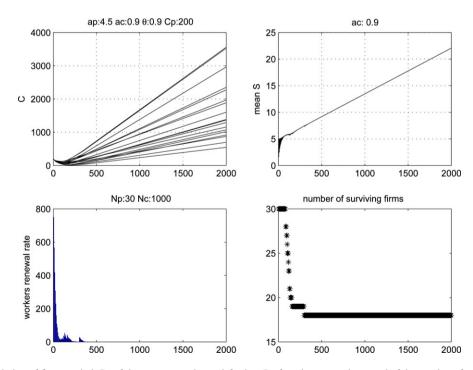


Fig. 2. Time evolution of firms capital  $C_i$ , of the average worker satisfaction S, of worker renewal rate and of the number of surviving firms.  $N_p$  initial was 30,  $N_c = 1000$ ,  $\theta = 0.9$ ,  $C_p = 200$ , as on the previous figure but the worker's effort constant is now  $a_c = 0.9$  instead of 1.

checked the fraction  $\frac{h(10)}{h(5)}$  of the histogram of overlaps among workers requirement strings. This gives us an indication about how many workers are condensed and what is their repartition (even or uneven) on the hypercube.

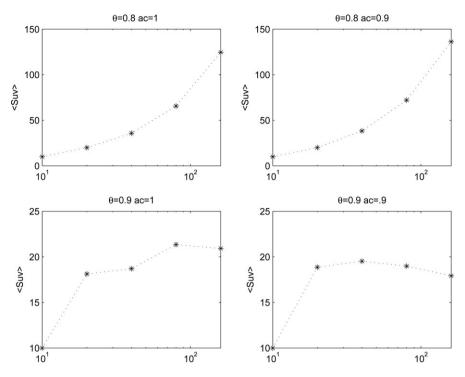


Fig. 3. Number of surviving firms. These are taken at time = 2000.  $N_p$ , the initial number of firms is varied along the x-axis (logarithmic scale). Each of the four plots corresponds to a given pair of  $a_c$  and  $\theta$  values, upper plots to a threshold  $\theta$  = 0.8 lower plots to a threshold  $\theta$  = 0.9, left plots to consumption  $a_c$  = 1 and right plots to consumption  $a_c$  = 0.9.

In the next four figures, the horizontal variable is  $N_p$  the initial number of firms. The four sets of figures correspond to two values of  $\theta$ , 09 and 0.8, and  $a_c$ , 0.9 and 1. These results were averaged over 100 different random samplings of initial configurations.

There is not much to add about the influence  $a_c$  from these figures. But the influence of  $\theta$  on the transition between a competition regime ( $\theta = 0.8$ ) and a niche regime ( $\theta = 0.9$ ) is now made clear.

In the niche regime,  $\theta = 0.9$ , few firms survive, even for large initial numbers of firms (Fig. 3). Their number saturates around 20 for higher values of the initial firm number. Firms make a lot of profit (large *C* values) (Fig. 4). Workers satisfaction depends upon  $a_c$  (Fig. 5). Significant values of h(10), corresponding mostly to workers whose requirement string is exactly a seller position string, are observed when  $a_c$  and  $\theta$  are both large.

On Fig. 6, the large value of the 10 overlap bin observed when  $a_c = 1$  and  $\theta = 0.9$  is an indication that many workers have the same requirement string. This concentration of requirement strings, co-occurring with small number of surviving firms, is obviously due to their "condensation" on firms position strings. Furthermore, the large overlap value of 0.2 observed for  $a_c = 1$  and  $\theta = 0.9$  tells us that their distribution among different firms is uneven; an even distribution would correspond to the inverse number of surviving firms, 0.05.

The observation of the time evolution of firm capital, of their number, and similar observations on workers clearly demonstrate two phases of the dynamics at least when  $a_c < 1$  and  $\theta$  is sufficiently large.

- An initial transient period, during which those workers who are not close enough to firms quit. An equivalent
  selection process occurs for firms which are selected against when workers are not dense enough in their
  neighborhood to support their economic activity.
- A stationary period, following the selection period. During this period, workers get jobs and firm capital increases. Depending upon workers effort constant  $a_c$ , their satisfaction may increase when  $a_c < 1$  or saturate when  $a_c = 1$ . Depending upon the threshold for recognition  $\theta$ , two distinct stationary regimes are observed:
  - A niche regime when workers condensate close to firms, at lower firm density and higher threshold values.
  - A competition regime when firms compete for workers, at higher firm density and lower threshold values.

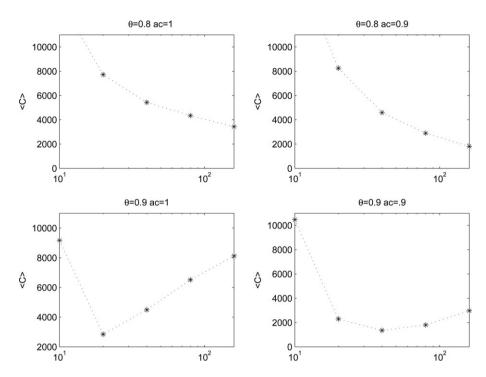


Fig. 4. Averaged firm capital  $C_i$  at time = 2000.  $N_p$  is varied along the x-axis (logarithmic scale). Each of the four plots corresponds to a given pair of  $a_c$  and  $\theta$  values.

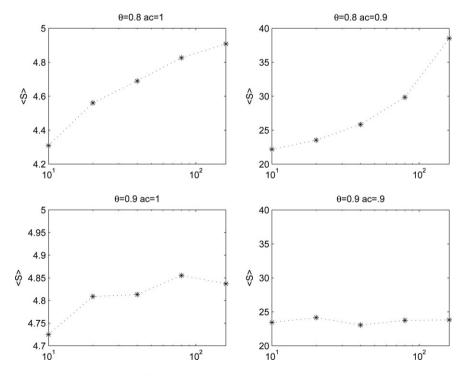


Fig. 5. Average worker satisfaction S at time = 2000.  $N_p$  is varied along the x-axis (logarithmic scale). Each of the four plots corresponds to a given pair of  $a_c$  and  $\theta$  values, upper plots to a threshold  $\theta = 0.8$  lower plots to a threshold  $\theta = 0.9$ , left plots to consumption  $a_c = 1$  and right plots to consumption  $a_c = 0.9$ .

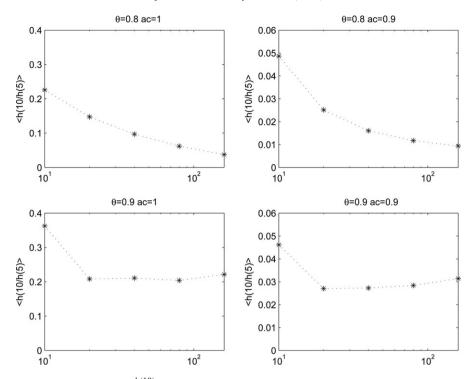


Fig. 6. Relative size of the condensed fraction  $(\frac{h(10)}{h(5)})$  of workers; namely those workers whose requirements fit exactly the characteristics of the offered positions.  $N_p$  is varied along the *x*-axis (logarithmic scale).

#### 4.3. Patterns on the hypercube

Further observations show that the selection process does not give rise to uniform densities of workers and firms on the hypercube: this process is spatially unstable. When a region is depleted say in workers, the density of firms is also depleted, and a further depletion of workers also occurs. As a result the selection process goes much further in reducing the number of firms that Eq. (4) would suggest; surviving firms then make profit and the histogram of their Hamming distance is biased towards the bins lower than 5 (which would correspond to a random distribution), as observed on Fig. 7. This figure which represents the result of 100 simulations was taken under severe constraints,  $a_p = 10$  and  $C_p = 200$ , but the number of surviving firms is much less than the prediction of Eq. (3) (100). Firm strings concentrate in a small region of the hypercube, as observed on the histogram of distances, and by direct examination of the position strings (not shown here).

The initial dynamics of accumulation of workers in the satisfaction basin of the survivors displayed on Fig. 8 lower right panel comfort our hypotheses. One observes a strong population increase in the satisfaction basin of the surviving firms and a slow decay in the neighborhood of the opposite strings (the random initial population of any 2-neighborhood is 56 on average). Two growth regimes are observed. The initial population increase (during the first 100 time steps) is due to the fact that any site on the 2-neighborhood of a firm has a much longer persistence time than those in the desert (the desert persistence time is 5). Close to the firms the persistence time is infinite at 0 distance, 50 at distance 1, 25 at distance 2. Newly arrived workers (1/5) have a 1000/56 chance to get to an attraction basin of a surviving firm, which gives the observed figure of 100 time steps for the steep increase duration. Later the slow growth corresponds to the replacement of workers in the attraction basin by those who hit the firm site and thus eternity.

#### 5. Conclusions

The main conclusions of this admittedly crude model is that according to parameter values, and especially the threshold for recruitment, the worker effort cost and firm density, two different asymptotic regimes can be observed:

• A very stable niche regime, with workers whose preferences are closely aligned to the characteristics of the positions offered by firms. This regime is observed at lower firm density and higher threshold values.

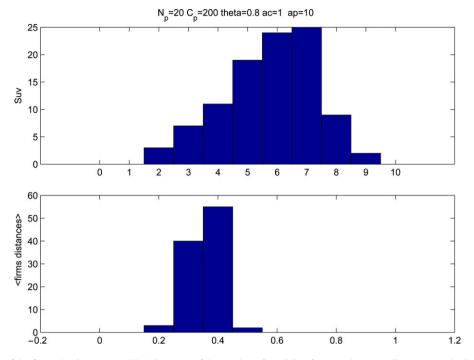


Fig. 7. Instability of the firm selection process. The histogram of the number of surviving firms on the upper diagram was obtained for 100 runs. It displays a strong reduction from initial firm number,  $N_p = 20$ , with large deviations. The lower histogram displays relative distances among firm strings, and shows that they are concentrated in only a small part of the hypercube (randomly dispersed firms would give a maximum at 0.5).

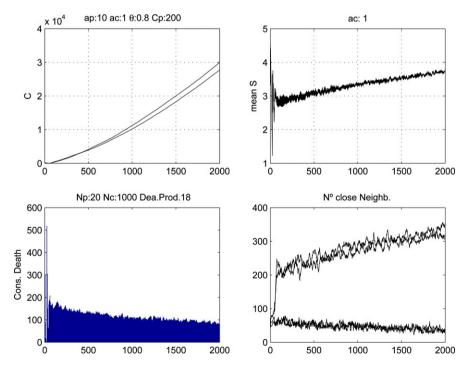


Fig. 8. Time evolution of firms capital  $C_i$ , of the average worker satisfaction S, of workers renewal rate and of the number of workers in the attraction basin of the two surviving firms (rising curves) and of two random sites.  $N_p$  initial was 20,  $N_c = 1000$ ,  $a_c = 1$ ,  $\theta = 1$ . The large value of  $a_p = 10$  gives rise to a strong selection of firms.

• The competition regime where firms compete for workers is less rigid. It is observed at higher firm density and lower threshold.

The model in its simplest version was applied to a local labour market exchanging unsatisfied workers with external markets. Several generalisations are possible to other markets. We could for instance think of retail markets with shops and consumers looking for goods. Such business is often made in the US in malls. The equivalent interpretation of our model would then be in terms of shops (instead of firms), products (instead of positions), malls (instead of local markets) and consumers (instead of workers) etc.

An interesting generalisation is to give strategic evolution capacities to firms, or learning abilities to workers searching positions. The line of research of co-evolution when firms are endowed with strategic behaviour has already been investigated by Ref. [11]. We can predict from our present study that firms strategies may be influential and provide higher gains in the competition regime. On the opposite when the niche regime is established their efficiency will be extremely limited because of the condensation of workers in the neighborhood of firms. These predictions are confirmed by the simulations done in Ref. [11].

In other words, the present study has set the stage for more intricate studies in co-evolution.

# Acknowledgments

The first author (TA) thanks R. Vilela Mendes for the illuminating discussions on the original model. We thank an anonymous referee who suggested the labour market as the most relevant application of the model. The present work was started on the occasion of Gérard Weisbuch visit to Lisbon, supported by FCT-Portugal, grant PDCT/EGE/60193/2004. GW was also supported by E2C2 NEST 012410 EC grant.

## References

- P.W. Anderson, Suggested model of prebiotic evolution: The use of chaos, Proceedings of the National Academy of Sciences of the United States of America 80 (1983) 3386–3390.
- [2] J.D. Farmer, N.H. Packard, A.S. Perelson, The immune system, adaptation, and machine learning, Physica D (1986) 187-204.
- [3] Rick L. Riolo, Michael D. Cohen, R. Axelrod, Evolution of cooperation without reciprocity, Nature v. 414 (2001) 441-443.
- [4] R. Axelrod, The dissemination of culture: A model with local convergence and global polarization, Journal of Conflict Resolution (1997).
- [5] G. Weisbuch, G. Deffuant, F. Amblard, J.-P. Nadal, Meet, discuss, and segregate!, Complexity v. 7 (3) (2002) 55–63.
- [6] D. Challet, Y.-C. Zhang, On the minority game: Analytical and numerical studies, 1998, arXiv:cond-mat/9805084.
- [7] J.H. Holland, J.S. Reitman, Cognitive systems based on adaptive algorithms, ACM SIGART Bulletin archive 63 (1977) ACM Press, New York.
- [8] E. Berne, What do You Say After You Say Hello?: The Psychology of Human Destiny, Bantam, New York, 1981.
- [9] C. Shapiro, J. Stiglitz, Equilibrium unemployment as a worker discipline device, American Economic Review 74 (1984) 433-444.
- [10] C.A. Pissarides, Equilibrium Unemployment Theory, 2nd ed., MIT Press, Cambridge, Mass, 2000.
- [11] T. Araujo, R. Vilela Mendes, Market-oriented innovation: When is it profitable? An abstract agent-based study, WP31/2006/DE/UECE, (2006).